

# **Kreations by Kara**

http://www.kreationsbykara.com/

Thank you for purchasing our designs. We hope you enjoy them on whatever project you choose.

Timeless Treasures contains and applique design done in the hoop.

I recommend that you use some type of fusible backing such as Steam-A-Seam to stabilize as well as allow for a good finished product. Follow the manufacturer's directions in applying the fusible to the wrong side of the fabric swatch to be used in the design.

The first colors 4 colors shown on the chart will accomplish the applique portion of the design.

The first color will stitch out the placement line of the applique piece. Once stitched place your fabric swatch right side up, over the stitched area insuring that all stitching is covered.

Color 2 will stitch down the cutting line to anchor the fabric. Once stitched remove the hoop from the machine and without removing the fabric from the hoop, carefully cut very close to the stitching no more then 1/8" away on the outside of the cutting line.

Using an iron that will fit inside your hoop, lightly press the swatch to activate the heat activated glue on the applied backing.

Reinsert the hoop into the machine and the next color will be the tack down stitch. The last color is also a tack down stitch to insure it is well anchored. You can skip the color 4 if you so desire. It will be covered with the satin stitching in the next color stitched #5.

Proceed with the rest of the stitch out to finish the design.

When doing the applique portion I usually use the same color thread as the final cover stitch, in this case #5 so no unusual coloration shows through. We program the stops when the design is digitized, but when the design converts from ART which is the native format to the different formats this information is not always transmitted. It can also depend on the settings that are on each individual machine. You may have to manually put in stops to insure the machine stops to allow the steps to be completed properly.

We have found that duck bill scissors work very well to trim the excess fabric from the stitching line. The fusible backing is optional and is not required. It does lend to a better finished result. A spray adhesive such as 505 can also create a good result.

# Cimeless Creasures

This timeless set of 13 Christmas designs will bring the spirit of the holidays into your home! Embellish any holiday project with these designs to create memorable treasures such as pillows, wall hangings, scarves, sweat shirts, and stockings. Hope you enjoy and Merry Christmas!

Thread colors chosen from Madeira Poly Neon. Test stitch outs were done with Kona cotton and a crisp mid-weight stabilizer. With all designs over 30,000 stitches we used a heavy weight floater placed between the needle plate and the bottom of the hoop to stabilize the design. Please see the applique instructions for the poinsettia applique design.



#### TT3WiseMen6x8

Stitches: Colors:

70286

H:

193.8 mm 150.0 mm W:

Color Sequence: 1. 1949

Brand: Madeira poly
2. Pearl Grey 1660
Brand: Madeira Neon Polyester
3. 1949
Brand: Madeira poly
4. Persimmon 1707
Brand: Madeira Neon Polyester

Brand: Madeira Neon Polyester

Sunkist 1779
 Brand: Madeira Neon Polyester



# TTChristmasSymbolsTree6x8

Stitches: Colors:

24412 2

H: W:

199.9 mm 128.4 mm

Color Sequence:
1. 1949
Brand: Madeira poly
2. 1730
Brand: Madeira poly





# TTDeerHead6x8

Stitches:


29031

Colors:

200.0 mm 139.8 mm

H: W:

Color Sequence: 1. 1730 Brand: Madeira poly





#### TTGoldenBells6x8

Stitches: Colors:

60111

H: W: 156.0 mm 149.9 mm



Color Sequence: 1. Klondike 1792

Brand: Madeira Neon Polyester

2. Karat 1670

Brand: Madeira Neon Polyester

1863 Brand: Madeira poly

4. Rich Scarlet 1781

Brand: Madeira Neon Polyester

1734 Brand: Madeira poly

6. Fleece Green 1851

Brand: Madeira Neon Polyester

Light Kilkenny 1651
 Brand: Madeira Neon Polyester

8. White 1802

Brand: Madeira Neon Polyester

Black 1800
 Brand: Madeira Neon Polyester




# TTGoldenBellsLine6x8

Stitches: Colors:

19948


W:

155.6 mm 150.0 mm









### TTHollyWithRibbon6x8

Stitches:

50692

Colors:

H: W:

200.0 mm 147.8 mm

Color Sequence:

1. Lithgow 1904

Brand: Madeira Neon Polyester

Nottingham 1749
 Brand: Madeira Neon Polyester

Rich Scarlet 1781
 Brand: Madeira Neon Polyester

4. 1734

Brand: Madeira poly

5. White 15

Brand: BERNINA

Black 1800
 Brand: Madeira Neon Polyester



# TTHollyWithRibbonLine6x8

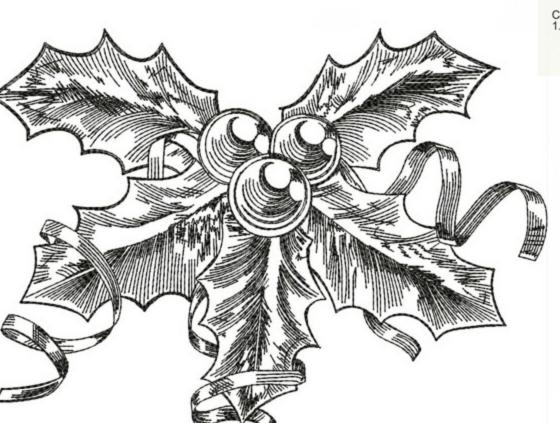
Stitches:

17286 1

Colors:

200.0 mm 147.8 mm

H: W:



Color Sequence:
1. ■ Black 1800
Brand: Madeira Neon Polyester



#### TTOneBellWreath6x8

Stitches:

45672

Colors:

9

H: W: 150.0 mm 171.7 mm

Color Sequence:

Coldstream 1637

Brand: Madeira Neon Polyester

Rich Scarlet 1781

Brand: Madeira Neon Polyester

■ Black 1800

Brand: Madeira Neon Polyester

Nottingham 1749

Brand: Madeira Neon Polyester

Fleece Green 1851

Brand: Madeira Neon Polyester

■ Velvet Green 1705

Brand: Madeira Neon Polyester

7. Karat 1670

Brand: Madeira Neon Polyester

Dark Maroon 1999

Brand: Madeira Neon Polyester

Rich Scarlet 1781

Brand: Madeira Neon Polyester

Coldstream 1637
 Brand: Madeira Neon Polyester

11. 1863

Brand: Madeira poly

12. Karat 1670

Brand: Madeira Neon Polyester



# TTOrnamentWithBow6x8

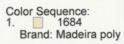
Stitches:

38926

Colors:

H: W:

163.8 mm 150.0 mm









#### TTPoinsettiaFramed6x8

Stitches: Colors:

61894 13

H: W: 200.0 mm 107.6 mm

Color Sequence:

Bamboo 1791

Brand: Madeira Neon Polyester

1730

Brand: Madeira poly

Karat 1670

Brand: Madeira Neon Polyester

forrest 1905

Brand: Madeira poly

Tamarack 1790

Brand: Madeira Neon Polyester

Canola 1706

Brand: Madeira Neon Polyester

Sorgum 1769

Brand: Madeira Neon Polyester

Burnt Bronze 1793

Brand: Madeira Neon Polyester

light golden pistachio

1809

Brand: Madeira Poly

10. Coldstream 1637

Brand: Madeira Neon Polyester

11. med dark red 1982

Brand: Madeira poly

12. Dark Maroon 1999

Brand: Madeira Neon Polyester

13. Coldstream 1637

Brand: Madeira Neon Polyester

14. Will Scarlet 1754

Brand: Madeira Neon Polyester

15. forrest 1905

Brand: Madeira poly

16. Sorgum 1769

Brand: Madeira Neon Polyester

17. Tamarack 1790

Brand: Madeira Neon Polyester

18. Iight golden pistachio 1809

Brand: Madeira Poly

19. Burnt Bronze 1793

Brand: Madeira Neon Polyester

Coldstream 1637

Brand: Madeira Neon Polyester





#### TTPoinsettiaFramedApplique6x8

63104 Stitches: Colors: 17 200.0 mm H: W: 107.6 mm

Color Sequence:
1. Applique Guide 1

Brand: Applique

Place Applique Tack 2

Brand: Applique

Trim Applique Cover 3

Brand: Applique

Gold 45

Brand: BERNINA

Bamboo 1791 Brand: Madeira Neon Polyester

1730

Brand: Madeira poly

Karat 1670

Brand: Madeira Neon Polyester

forrest 1905

Brand: Madeira poly

Tamarack 1790

Brand: Madeira Neon Polyester

10. Canola 1706

Brand: Madeira Neon Polyester

11. Sorgum 1769

Brand: Madeira Neon Polyester

12. Burnt Bronze 1793

Brand: Madeira Neon Polyester

light golden pistachio

1809

Brand: Madeira Poly

14. Coldstream 1637

Brand: Madeira Neon Polyester

med dark red 1982

Brand: Madeira poly

Dark Maroon 1999

Brand: Madeira Neon Polyester

Coldstream 1637

Brand: Madeira Neon Polyester

Will Scarlet 1754

Brand: Madeira Neon Polyester

19. forrest 1905

Brand: Madeira poly

20. Sorgum 1769

Brand: Madeira Neon Polyester

21. Tamarack 1790

Brand: Madeira Neon Polyester light golden pistachio

1809

Brand: Madeira Poly

23. Burnt Bronze 1793

Brand: Madeira Neon Polyester 24. Coldstream 1637

Brand: Madeira Neon Polyester



### TTScrolledBowPresent6x8

Stitches: Colors:

36364

H:

152.9 mm 150.0 mm

W:









#### TTWhiteHollyCorner6x8

Stitches:

27146

Colors:

H: W: 200.0 mm 147.3 mm

Color Sequence:

1. Fleece Green 1851
Brand: Madeira Neon Polyester

Coldstream 1637 Brand: Madeira Neon Polyester

3. White 1802
Brand: Madeira Neon Polyester
4. Seashell 1812

Brand: Madeira Neon Polyester

Coldstream 1637
 Brand: Madeira Neon Polyester

6. White 1802
Brand: Madeira Neon Polyester