## JHB383 design detail

If you are into something whimsical, then this is the set for you.

You can purchase the items individually or you can buy all three as a value set.

This is an in the hoop project with here and gets assembled on your normal sewing machine.

A little hand sewing is required with some of the projects. Full instructions are supplied with the projects.

## JHB383A Fairy Abode Hut



This is an in the hoop project and after you have completed your panels, you assemble it on your sewing machine. The hut got a base as well and can be used to store all sorts of goodies in. It also fits a toilet roll with a diameter of up to 4 ¾ inch (12 cm). Finished height is approximately 6.5 inches (16 cm)

JHB383B is a tissue box cover and I call it the barn. This is an in the hoop project and after you have completed your panels, you assemble it on your sewing machine. It fits tissue boxes up to  $8\frac{3}{4}$  inches (22,5 cm) long,  $4\frac{1}{2}$  inches (11 cm) wide and 3,5 inches (9 cm) high.



JHB383AC is a storage container for your ear buds and cotton wool pads. This is an in the hoop project and after you have completed your panels, you assemble it on your sewing machine.




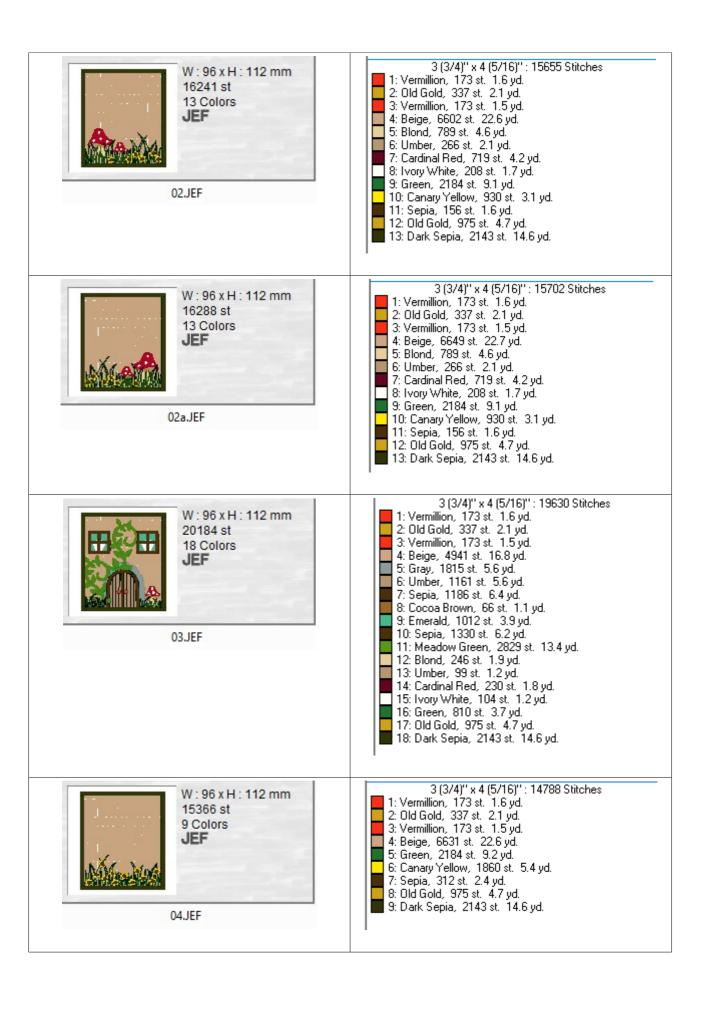



## Group photo



JHB383A Hut container







JHB383B Barn tissue box cover



01.JEF

3" x 3 (9/16)": 14253 Stitches

1: Vermillion, 142 st. 1.4 yd.

2: Purple, 276 st. 1.9 yd.

3: Vermillion, 142 st. 1.4 yd.

4: Brown, 2972 st. 10.2 yd.

5: Gray, 1864 st. 5.7 yd.

6: Umber, 1161 st. 5.6 yd.

7: Sepia, 1220 st. 6.6 yd.

8: Cocoa Brown, 66 st. 1.1 yd.

9: Bright Green, 1530 st. 5.0 yd.

10: Pale Violet, 1300 st. 6.3 yd.

11: Blond, 246 st. 1.9 yd.

12: Umber, 99 st. 1.2 yd.

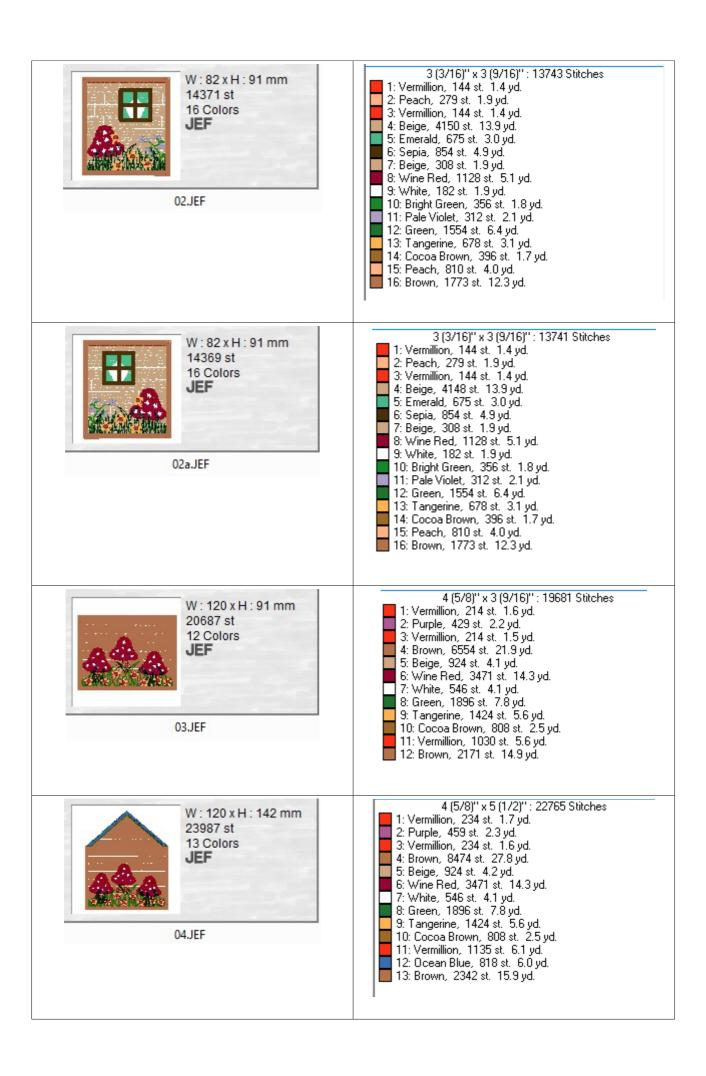
13: Cardinal Red, 230 st. 1.8 yd.


14: Ivory White, 104 st. 1.2 yd.

15: Green, 670 st. 3.2 yd.

16: Purple, 502 st. 2.9 yd.

17: Brown, 1729 st. 11.9 yd.





JHB383C Ear buds and cotton pads container

